



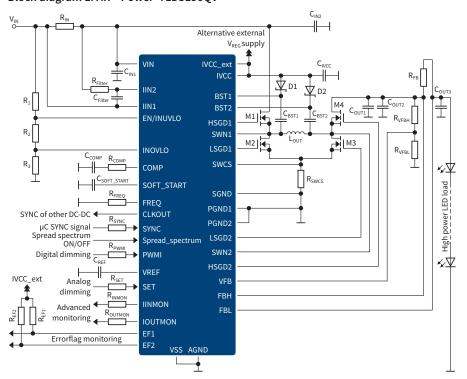
Product Brief

LITIX™ Power TLD5190QV

Synchronous H-bridge DC-DC controller

The TLD5190QV is a synchronous MOSFET H-bridge DC-DC controller with built in protection features. This concept is beneficial for driving high power LEDs with maximum system efficiency (well above 90%) and minimum number of external components and when the load voltage is in the same range as the input voltage. Furthermore, reduced EMC emissions are achieved thanks to the optimized spread spectrum switching frequency.

Block diagram LITIX™ Power TLD5190QV



Key features and benefits

- > Auto spread spectrum
- > Switching frequency 200 to 700 kHz
- Maximum efficiency in every condition (up to 96%)
- > LED current accuracy ±3%
- > Adjustable soft start
- > Limp home function (fail safe mode)
- > Protection and diagnostic feature set
- > Current and voltage mode

Applications

Especially designed for automotive exterior LED applications

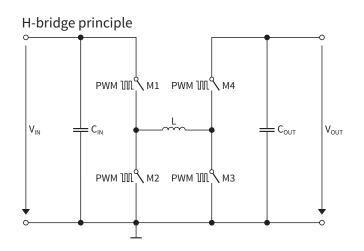
- High-power and high-current applications like
 - High-power (e.g. 3 or 6 A) LED based front lighting
 - Laser headlamps
 - LED or laser based matrix and pixel headlamps
- > Combined low beam/high beam
- High-efficient voltage supply for LED applications working on battery voltage level

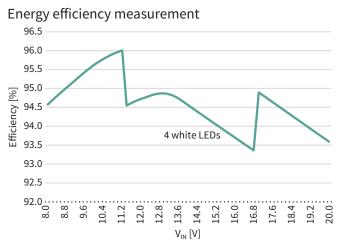




LITIX™ Power TLD5190QV

Synchronous H-bridge DC-DC controller





	Boost mode	Buck-boost mode	Buck mode
	V _{IN} < V _{OUT}	V _{IN} ~ V _{OUT}	V _{IN} > V _{OUT}
M1	On	PWM	PWM
M2	Off	PWM	PWM
M3	PWM	PWM	Off
M4	PWM	PWM	On

The synchronous H-bridge is a combination of a synchronous buck stage followed by a synchronous boost stage with just a single coil. By this the H-bridge is a compact and efficient buckboost topology.

The regulation modes transitions are chosen seamlessly by the TLD5541-1QV to produce best in class efficiency.

In this application example, a measurement on the TLD5190QV Demoboard, for the operation of four white LED with a total LED string voltage of and a LED current of 1A, the system efficiency stays well above 93% over the complete Input voltage range between 8 V and 20 V.

Product summary

Product	OPN	Description	Package	Ordering code
TLD5190QV	TLD5190QVXUMA1	DC-DC synchronous H-bridge controller	VQFN-48	SP001120462

Published by Infineon Technologies AG 81726 Munich, Germany

© 2016 Infineon Technologies AG. All Rights Reserved.

Please note

THIS DOCUMENT IS FOR INFORMATION PURPOSES ONLY AND ANY INFORMATION GIVEN HEREIN SHALL IN NO EVENT BE REGARDED AS A WARRANTY, GUARANTEE OR DESCRIPTION OF ANY FUNCTIONALITY, CONDITIONS AND/OR QUALITY OF OUR PRODUCTS OR ANY SUITABILITY FOR A PARTICULAR PURPOSE. WITH REGARD TO THE TECHNICAL SPECIFICATIONS OF OUR PRODUCTS, WE KINDLY ASK YOU TO REFER TO THE RELEVANT PRODUCT DATA SHEETS PROVIDED BY US. OUR CUSTOMERS AND THEIR TECHNICAL DEPARTMENTS ARE REQUIRED TO EVALUATE THE SUITABILITY OF OUR PRODUCTS FOR THE INTENDED APPLICATION.

WE RESERVE THE RIGHT TO CHANGE THIS DOCUMENT AND/OR THE INFORMATION GIVEN HEREIN AT ANY TIME.

Additional information

For further information on technologies, our products, the application of our products, delivery terms and conditions and/or prices, please contact your nearest Infineon Technologies office (www.infineon.com).

Warnings

Due to technical requirements, our products may contain dangerous substances. For information on the types in question, please contact your nearest Infineon Technologies office.

Except as otherwise explicitly approved by us in a written document signed by authorized representatives of Infineon Technologies, our products may not be used in any life-endangering applications, including but not limited to medical, nuclear, military, life-critical or any other applications where a failure of the product or any consequences of the use thereof can result in personal injury.