

PACKAGING SPECIFICATION FOR DIN VALVE CONNECTOR SERIES C28

) SCOPE	2
PURPOSE	2
GENERAL PACKAGING INFORMATION2	2
PACKAGING OF DIN VALVE OPTIONS	3
4.1 SINGLE PACKAGED, UNMOUNTED	3
4.2 SINGLE PACKAGED, MOUNTED	5
4.3 BULK PACKAGED, MOUNTED	3
4.4 BULK PACKAGED, UNMOUNTED	7
4.5 BULK PACKAGED, FULLY MOUNTED	3
BOX DIMENSIONS	9
) LABELLING 10	D
) SHIPPING PALLETS 11	1

REVISION:	ECR/ECN INFORMATION: EC No: IPG2015-2081 DATE: 25-JUNE-2015	PACKAGIN	G SPECIFICATION ALVE SERIES C2	 1 of 12
DOCUMENT NUMBER: PK-121201-C28		CREATED / REVISED BY: B.CAFFREY	CHECKED BY: D.MAHER	 OVED BY: RIFFIN



1.0 SCOPE

This specification specifies the general requirements to describe the packaging procedure for the DIN valve connector series, C28.

2.0 PURPOSE

The purpose of this specification is to assure that all DIN valve connector options shipped from Molex are delivered damage free and in a manner which allows ease of handling, storage and distribution.

3.0 GENERAL PACKAGING INFORMATION

The recommended box closure is tape.

The box weight should not exceed 15kg.

Excess volume in the box should be filled with suitable box filler material.

The pallet weight should not exceed 450kg.

The pallet height should not exceed 1.1m.

REVISION:	ECR/ECN INFORMATION: EC No: IPG2015-2081 DATE: 25-JUNE-2015	PACKAGIN	G SPECIFICATION ALVE SERIES C2	 2 of 12
DOCUMENT NUMBER: PK-121201-C28		CREATED / REVISED BY: B.CAFFREY	CHECKED BY: D.MAHER	 OVED BY: RIFFIN



4.0 PACKAGING OF DIN VALVE OPTIONS

4.1 SINGLE PACKAGED, UNMOUNTED

The single pack Unmounted connector consists of an insert assembly and a cover assembly with a screw and a gasket, where applicable (refer to the Bill of Materials), placed in a bag (see specification E-121116-001).

Bags of connectors are placed in a box for shipping; reference Table 1 below for box part numbers and SPQs.



Figure 1: Example of single pack Unmounted parts

REVISION: ECR/ECN INFORMATION:	PACKAGIN	G SPECIFICATION ALVE SERIES C2		3 of 12
DOCUMENT NUMBER:	CREATED / REVISED BY:	CHECKED BY:	APPR	OVED BY:
PK-121201-C28	B.CAFFREY	D.MAHER	S.G	RIFFIN



Table 1 : Single pack unmounted part numbers

PART No.	mPm PART No.	BOX P/N	SPQ
1212010001	C28200N0R	1211160003	50
1212010002	C28300N0R	1211160003	50
1212010005	C28200G0R	1211160003	50
1212010006	C28200N0R67	1211160003	50
1212010007	C28300N0R67	1211160003	50
1212010011	C28200G0S	1211160003	50
1212010012	C28200T0R	1211160003	50
1212010013	C28200T0S	1211160003	50
1212010015	C28300G0R	1211160003	50
1212010016	C28300G0S	1211160003	50
1212010017	C28300T0R	1211160003	50
1212010018	C28300T0S	1211160003	50
1212010029	C28200N0S	1211160003	50
1212010030	C28300N0S	1211160003	50
1212010031	C28200W0RSA	1211160003	50
1212010032	C28300W0RSA	1211160003	50
1212010039	C28300W0SSA	1211160003	50
1212010040	C28200W0SSA	1211160003	50
1212010049	C28200N0T	1211160003	50

A <u>EC No:</u> IPG2015-2081 <u>DATE:</u> 25-JUNE-2015	DIN V	ALVE SERIES C2	8	4 of 12
DOCUMENT NUMBER:	CREATED / REVISED BY:	CHECKED BY:	APPR(OVED BY:
PK-121201-C28	B.CAFFREY	D.MAHER	S.G	RIFFIN



4.2 SINGLE PACKAGED, MOUNTED

The mounted connector consists of the insert assembly and cover assembly mounted together. The mounted connector assembly is placed in a bag (see specification E-121116-001) with the screw and gasket where applicable.

A quantity of bags is placed in a box, 1211160003 for shipping.



Figure 2: Example of single pack mounted parts

Table 2: Single pack mounted part numbers

PART No.	mPm PART No.	BOX P/N	SPQ
1212010028	C28200N0R3413	1211160003	50

REVISION: ECR/ECN INFORMATION:	PACKAGIN	G SPECIFICATION ALVE SERIES C2	_	5 of 12
DOCUMENT NUMBER:	CREATED / REVISED BY:	CHECKED BY:	APPRO	OVED BY:
PK-121201-C28	B.CAFFREY	D.MAHER	S.G	RIFFIN



4.3 BULK PACKAGED, MOUNTED

The bulk pack mounted connector consists of insert assemblies and cover assemblies mounted together and placed in a box for shipping; reference Table 3 below for box part numbers and SPQs.

Where applicable (refer to the Bill of Materials), bags of screws and bags of gaskets are included.

Components must not be mixed in bags.



Figure 3: Bulk pack mounted part numbers (bags of screws or gaskets not shown)

Table 3: Bulk pack mounted part numbers

PART No.	mPm PART No.	BOX P/N	SPQ
1212010034	C28200N2RSN	1211160003	100
1212010038	C28300N2RSN	1211160003	100
1212010042	C28200N2SSN	1211160003	100
1212010043	C28200T2RSN	1211160003	100
1212010044	C28200W2RSNSA	1211160003	100
1212010046	C28300W2RSNSA	1211160003	100
1212010048	C28200G2RSN	1211160003	100
1212010050	C28200T2RSNCM	1211160003	100

REVISION: ECR/ECN INFORMATION:	PACKAGIN	G SPECIFICATION ALVE SERIES C2		6 of 12
DOCUMENT NUMBER:	CREATED / REVISED BY:	CHECKED BY:	APPRO	OVED BY:
PK-121201-C28	B.CAFFREY	D.MAHER	S.G	RIFFIN



4.4 BULK PACKAGED, UNMOUNTED

The bulk pack Unmounted connector consists of insert assemblies and cover assemblies placed in separate bags. The bags are placed in a box for shipping; reference Table 4 below for box part numbers and SPQs.

Where applicable (refer to the Bill of Materials), bags of screws and bags of gaskets are included.

Components must not be mixed in bags.



Figure 4: Bulk pack Unmounted part numbers

Table 4: Bulk pack unmounted part numbers

PART No.	mPm PART No.	BOX P/N	SPQ
1212010003	C28200N0RCN	1211160002	100
1212010004	C28300N0RCN	1211160002	100
1212010009	C28300N0RCN19	1211160002	100
1212010019	C28200G0RCN	1211160002	100
1212010041	C28300W0SCNSA	1211160002	100
1212010047	C28300N0SCN	1211160002	100

REVISION: ECR/ECN INFORMATION:	PACKAGIN	G SPECIFICATION ALVE SERIES C2	_	7 of 12
DOCUMENT NUMBER:	CREATED / REVISED BY:	CHECKED BY:	APPR	OVED BY:
PK-121201-C28	B.CAFFREY	D.MAHER	S.G	RIFFIN



4.5 BULK PACKAGED, FULLY MOUNTED

The bulk pack fully mounted connector consists of insert assemblies and cover assemblies mounted together. Where applicable (refer to the Bill of Materials), screws and gaskets are mounted to the connector.

The connectors are placed in a box for shipping; reference Table 5 below for box part numbers.



Figure 5: Bulk pack fully mounted part numbers (screws and gaskets not shown)

Table 5: Bulk pack fully mounted part numbers

PART No.	PART No. mPm PART No.		SPQ	
1212010033	C28200N2RCF	1211160003	50	

REVISION: ECR/ECN INFORMATION:	PACKAGIN	G SPECIFICATION ALVE SERIES C2	_	8 of 12
DOCUMENT NUMBER:	CREATED / REVISED BY: CHECKED BY: APPRO		OVED BY:	
PK-121201-C28	B.CAFFREY	B.CAFFREY D.MAHER S.G		RIFFIN



5.0 BOX DIMENSIONS

All dimensions are internal dimensions of the box and are in millimeters.

Table 6: Box inner dimensions

Box Part No.	L	W	Н	
1211160003	280	140	140	

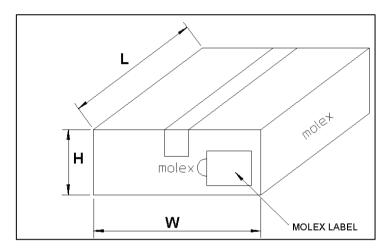


Figure 6: Box dimensions

REVISION:	ECR/ECN INFORMATION: EC No: IPG2015-2081 DATE: 25-JUNE-2015	PACKAGIN	G SPECIFICATION ALVE SERIES C28		9 of 12
DOCUMENT NUMBER:		CREATED / REVISED BY:	CREATED / REVISED BY: CHECKED BY: APPROVED BY		OVED BY:
PK-121201-C28		B.CAFFREY	B.CAFFREY D.MAHER S.GR		RIFFIN
TEMPLATE FUENAME, PACKACING SPECISIZE ANIVAL DOC					



6.0 LABELLING

The labels used are standard Molex Ireland labels and measure 124.0 x 70.0 mm. See Figure 7 below for label example.

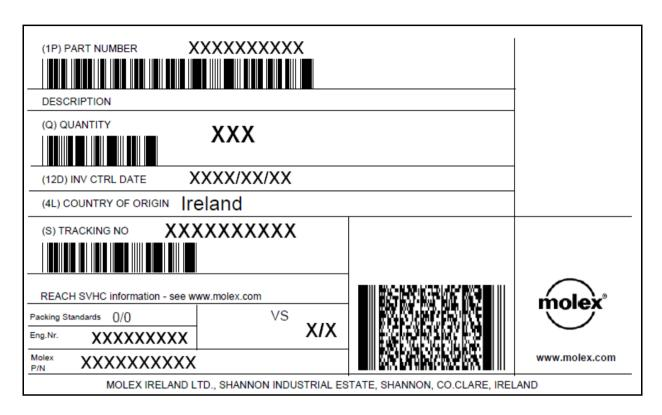


Figure 7: Molex label example

REVISION:	ECR/ECN INFORMATION: EC No: IPG2015-2081 DATE: 25-JUNE-2015	PACKAGING SPECIFICATION FOR DIN VALVE SERIES C28			SHEET No. 10 of 12
	T NUMBER: -121201-C28	CREATED / REVISED BY: B.CAFFREY	CHECKED BY: D.MAHER		OVED BY:



7.0 SHIPPING PALLETS

For shipping style X, boxes may be shipped individually or a number may be put into a larger box for shipping.

For shipping style Y, boxes are stacked in a small shipping pallet box.

For shipping style Z, boxes are stacked in a large shipping pallet box.

For the small and large pallet boxes, if the pallet box is not full then it may be cut down in size.

See Figure 9 for pallet box example.

Shipping Style information is contained in Table 7.

Depending on the size of the order, a smaller Euro Pallet can be used 890 x 660mm.

Table 7: Shipping style information

Box No.	No. of Boxes			
	less than	between	between	See Fig.
1211160003	20	20 < 50	50 < 125	Figure 8
Shipping Style	Х	Υ	Z	

Boxes shall be stacked vertically (columnar) i.e. not interlocked see Figure 8.

Note: Pallets should not be stacked on top of one another.

Only heat treated EUR- Pallets to be used.

REVISION:	ECR/ECN INFORMATION:	TITLE: DACKACINI	C CDECIFICATIO	N FOR	SHEET No.
Ι	EC No: IPG2015-2081	PACKAGING SPECIFICATION FOR DIN VALVE SERIES C28			11 of 12
A	DATE: 25-JUNE-2015		ALVE SEINIES GZ	0	110112
DOCUMENT NUMBER:		CREATED / REVISED BY:	CHECKED BY:	<u>APPR</u>	OVED BY:
PK-121201-C28		B.CAFFREY	B.CAFFREY D.MAHER S.C		RIFFIN



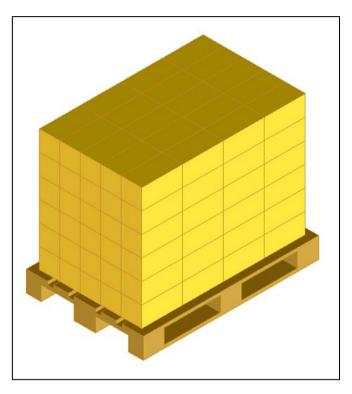


Figure 8: Box stacking layout for 1211160003



Figure 9: Pallet box

REVISION:	ECR/ECN INFORMATION: EC No: IPG2015-2081 DATE: 25-JUNE-2015	PACKAGIN	G SPECIFICATIO ALVE SERIES C2		12 of 12
DOCUMENT NUMBER: CREATED / REVISED BY		CREATED / REVISED BY:	CHECKED BY:	APPR	OVED BY:
PK-121201-C28		B.CAFFREY	AFFREY D.MAHER S.GRIFFIN		RIFFIN
TEMPLATE FILENAME: PACKAGING SPECISIZE A4I(V.1).DOC					