Embedded Power for Business-Critical Continuity

> Rev. 11.25.08_138 Eighth-Brick B Series 1 of 4





Special Features

Eighth-Brick

Input Voltage: 36-75 Vdc **No. of Outputs:** Single

Up to 80 Watts

B Series

Total Power:

- High efficiency topology
- Industry standard eighth-brick foot print (identical to quarter-brick pinout)
- Low profile through-hole and surface mount version
- 38% space savings over quarterbrick converters
- Wide ambient temperature range, -40 °C to +85 °C
- 90% to 110% output trim
- 100 V, 100 ms input voltage transient rated
- Meets basic insulation requirements of EN60950-1
- Industry standard feature sets: UVLO, OVP, OCP, OTP, O/P trim, remote sense
- Regulation to zero load
- Fixed frequency switching
- Fast transient switching
- EU directive 2002/95/EC compliant for RoHS

Safety

- UL/cUL60950-1 CAN/CSA 22.2
- TUV EN/IEC60950-1

Electrical Specifications*

Output		
Voltage adjustability:		90% to 110%
Minimum load:		0 A
Overshoot:	At turn-on and turn-off	None
Undershoot:	At turn-on and turn-off	None
Transient Response: (See Note 1)		5% Vout typ. deviation 40 μs recovery
Input		
Input voltage range:	48 V nominal	36-75 Vdc
Input current:	No load Remote OFF	100 mA 10 mA
Active high remote ON/OFF Logic compatibility: ON OFF		TTL compatible ref to -input >2.4 Vdc <0.8 Vdc
Undervoltage Lockout:	Power up	35.5 V (typ.)
	Power up	35.5 V (typ.)
Start-up time: (See Note 2)	Power up Remote ON/OFF	25 ms (typ.) 5 ms (typ.)

*All specifications are typical at nominal input, full load at 25 °C ambient unless otherwise stated.





Electrical Specifications

General				
Basic insulation:	Input/output	2250 V dc		
Switching frequency:	Fixed	500 kHz		
Approvals and standards:		EN60950-1 VDE UL/cUL60950-1		
Material flammability:		UL94V-0		
Weight:		20 g (0.70 oz)		
MTBF:	Telcordia SR-332 Issue 1, 50% stress, 40 °C ambient	4.2 M hours		
EMC Characteristics				
Immunity: ESD air enclosure: Radiated field enclosure: Conducted: Input transients:	EN1000-4-2 8 kV/6 kV EN1000-4-3 10 V/m EN1000-4-6 10 V 100 V, 100 ms	(O/P within spec.) (O/P within spec.) (O/P within spec.)		
Environmental Characteristics				
Thermal performance:	Operating ambient temperature	-40 °C to +85 °C		
	Non-operating	-40 °C to +125 °C		
Protection				
Short-circuit:	115% with automatic recovery			
Overvoltage:	125% Vo (typ) with automatic recovery			
Thermal:	125 °C hot spot temperature with automatic recovery			

Ordering Information

				Regulation			
Output Voltage	Output Current (Max)	Efficiency (Typ)	Set Point Accuracy (Typ)	Line	Load	Ripple & Noise (Typ)	Model Number(7)
12.0 V	6.7	92%	±1%	±0.1%	±0.2%	70 mVp-p	LES06B48-12V0REJ
5.0 V	13	92%	±1%	±0.1%	±0.2%	30 mVp-p	LES13B48-5V0REJ
3.3 V	20	91%	±1%	±0.1%	±0.2%	30 mVp-p	LES20B48-3V3REJ
2.5 V	22	90%	±1%	±0.1%	±0.2%	30 mVp-p	LES22B48-2V5REJ
1.8 V	25	89%	±1%	±0.1%	±0.2%	30 mVp-p	LES25B48-1V8REJ
1.5 V	25	88%	±1%	±0.1%	±0.2%	25 mVp-p	LES25B48-1V5REJ
1.2 V	25	86%	±1%	±0.1%	±0.2%	25 mVp-p	LES25B48-1V2REJ
1.0 V	25	85%	±1%	±0.1%	±0.2%	20 mVp-p	LES25B48-1VOREJ

Part Number System with Options

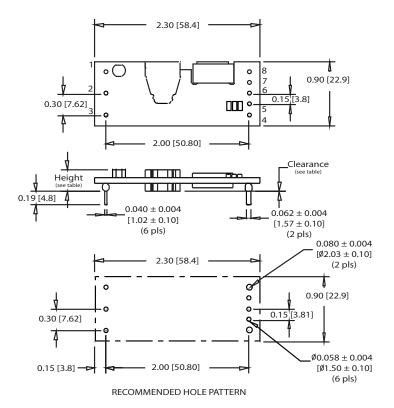
	oduct mily	Rated Output Current	Vintage	Nominal Rated Input Voltage	Type of Output	Remote ON/OFF LOGIC	Body Height, Package Type and Pin Length	RoHS Compliance (7)
	LES	22	В	48	- 2V5	R	E	J
E = 1	w Profile /8 Brick gle Output	22 = 22 Amps, 20 = 20 Amps, etc.	A = 1st generation B = 2nd generation	48 = 48 Volts (36 - 75 VDC range)	2V5 = 2.5 Volts 3V3 = 3.3 Volts	Blank = Positive R = Negative	A = 0.33 in (8.1 mm),Through Hole 0.19 in (4.8 mm), Pins E = 0.37 in (9.1 mm), Through Hole 0.19 in (4.8 mm), Pins S = 0.33 in (8.1 mm), Surface Mount	J = Pb free (RoHS 6/6 compliant)

Notes

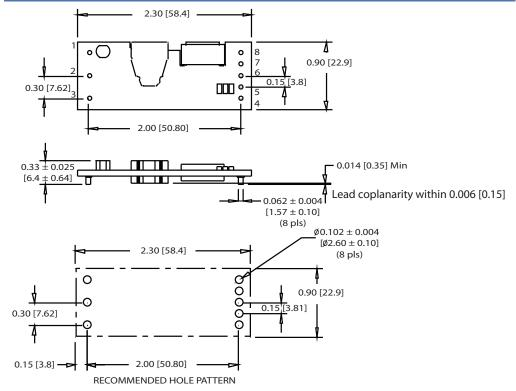
- di/dt = 1 A/µs, Vin = 48 Vdc, Tc = 25 °C, load change = 1 50% to 75% lo max. and 75% to 50% lo max. Deviation varies by model. For further details see Technical Reference Notes (TRN).
- 2 Start-up into resistive load.
- 3 This product is only for inclusion by professional installers within other equipment and must not be operated as a stand alone product.
- 4 Recommended input fusing is up to 10 A HRC 200 V rated fuse.
- 5 Warranty: 2 years.
- 6 through-hole version intended for wave soldering process. The 'J' suffix indicates that these parts are Pb-free
- 7 (RoHS 6/6) compliant.

Rev. 11.25.08_138 Eighth-Brick B Series 2 of 4

Through-hole Mechanical Drawing (for 1.8, 1.5, 1.2 and 1.0 V)



Surface-mount Mechanical Drawing (for 1.8, 1.5, 1.2 and 1.0 V)



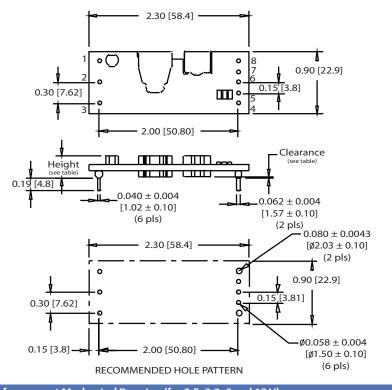
Rev. 11.25.08_138 Eighth-Brick B Series 3 of 4

Suffix	Height	Clearance			
	±0.025 [0.64]	Minimum			
Α	0.33 (8.4)	0.004 (0.10)			
E	0.37 (9.4)	0.047 (1.20)			
Pin Connections					
	Pin				

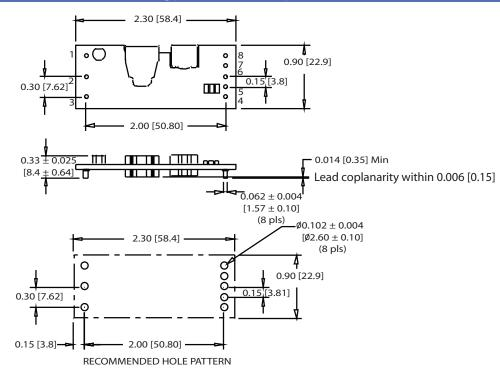
number	Function
1	Vin+
2	ON/OFF
3	Vin-
4	Vout-
5	Sense-
6	Trim
7	Sense+
8	Vout+

Dimensions are in inches (millimeter) Tolerances (unless otherwise specified) X.XX±0.02 (X.X±0.5) X.XXX±0.010 (X.XX±0.25)

Through-hole Mechanical Drawing (for 2.5, 3.3, 6 and 12 V)



Surface-mount Mechanical Drawing (for 2.5, 3.3, 6 and 12 V)



Americas 5810 Van Allen Way

Rev. 11.25.08_138 Eighth-Brick B Series 4 of 4

Carlsbad, CA 92008 USA Telephone: +1 760 930 4600 Facsimile: +1 760 930 0698

Europe (UK)

Waterfront Business Park Merry Hill, Dudley West Midlands, DY5 1LX United Kingdom Telephone: +44 (0) 1384 842 211 Facsimile: +44 (0) 1384 843 355

Asia (HK)

14/F, Lu Plaza 2 Wing Yip Street Kwun Tong, Kowloon Hong Kong Telephone: +852 2176 3333 Facsimile: +852 2176 3888


For global contact, visit:

www.powerconversion.com techsupport.embeddedpower@ emerson.com

While every precaution has been taken to ensure accuracy and completeness in this literature, Emerson Network Power assumes no responsibility, and disclaims all liability for damages resulting from use of this information or for any errors or omissions.

Emerson Network Power.

The global leader in enabling business-critical continuity.



EmersonNetworkPower.com

Emerson Network Power and the Emerson Network Power logo are trademarks and service marks of Emerson Electric Co. ©2008 Emerson Electric Co.